

City Manager's FY2020 Budget Presentation

CITY OF HOGANSVILLE | MAY 20, 2019



Budget Timelines

Week of April 29th

- Review 5-year histories for all revenues, expenditures and expenses
- Review all proposed increases/decreases to cost of services or revenue streams
- Review capital requests and funding needs
- Budget Meetings with Departments

Week of April 30th

• Meetings with Departments

Week of May 6th

• Review, revise and finalize proposed budget including job descriptions, pay scale and organizational chart



Budget Timelines

Week of May 13th

- Print, bind and prepare all final budget documents
- Compile 2018 LOST Distribution data
- Obtain Consolidation and Evaluation of Digest data from Troup County
- Compile 5-Year History for Publication
- Generate draft PT32.1 (Computation of Millage Rate Rollback and Percentage Increase in Property Taxes)
- Generate draft PT38 (City and Independent School Millage Rate Certification)

Monday, May 20th

 Present the proposed budget to the City Council, including draft Budget Resolution and required Public Organ advertisements for placeholder Millage Rate; Schedule Budget Work Sessions, Public Hearings

Friday, June 28th

• Deadline for adoption of 2018-2019 Budget to take effect July 1st



2019 Gross Tax Digest

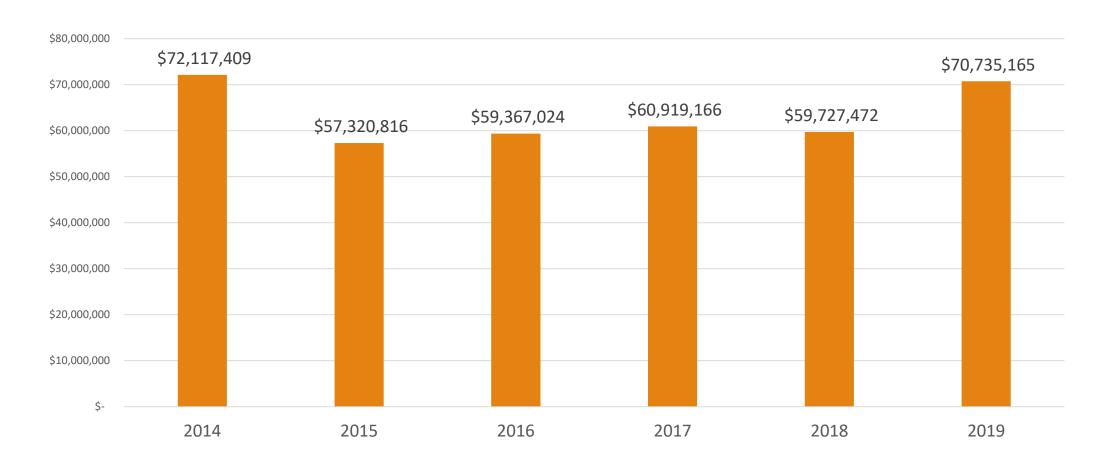
2018	2019 preliminary	Difference	Percent Change
\$59,727,472	\$70,735,165	\$11,007,693	18.4%

Troup County Tax Assessor

- Parcels in Hogansville w/ Inflationary Growth: 1,414
- Inflationary Growth (100%): \$9,539,245
- Inflationary Growth (40%): \$3,815,690
- Estimated Tax Increment (7.950 Millage Rate): \$104,182
- Hogansville's Millage Rate hasn't changed since 2004 when it was lowered from 9.95 mils
- A mill in property tax terms is equal to \$1.00 of tax for each \$1,000 of assessment



Historical Gross Tax Digests





General Fund Revenues

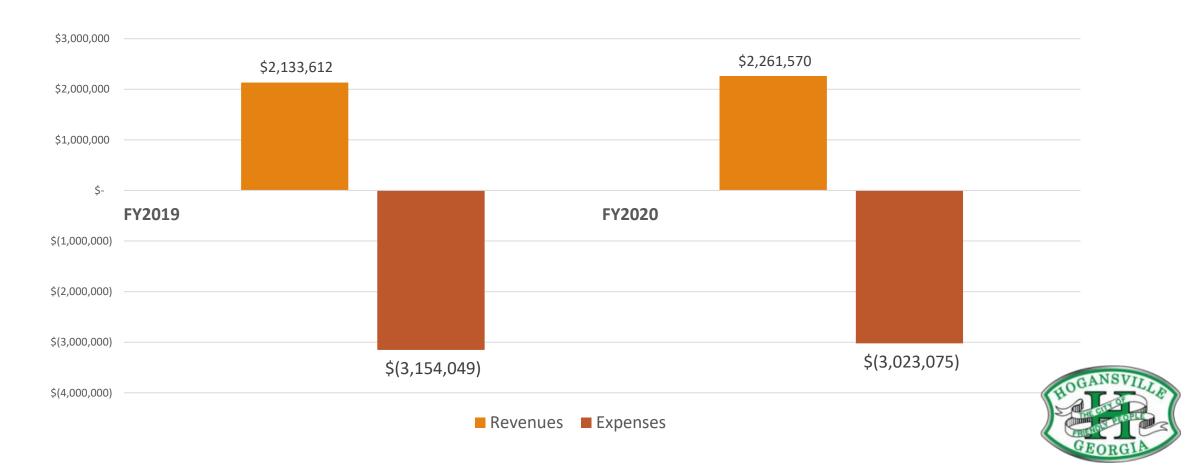
General Fund	FY2019	FY2020	Difference	Pct Chg
Taxes	\$ 1,503,384	\$ 1,623,428	\$ 120,044	8.0%
Licenses and Permits	\$ 142,270	\$ 149,448	\$ 7,178	5.0%
Intergovernmental	\$ 32,882	\$ 33,026	\$ 144	0.4%
Fines and Forfeitures	\$ 423,229	\$ 424,120	\$ 891	0.2%
Contributions and Donations	\$ 333	\$ 333	\$ -	0.0%
Miscellaneous	\$ 31,512	\$ 31,214	\$ (298)	-0.9%
Total Revenues	\$ 2,133,610	\$ 2,261,569	\$ 127,959	6.0%



General Fund Expenses

General Fund	FY2019	FY2020	Difference	Pct Change
Governing Body/Administration	\$ 926,939	\$ 746,682	\$ (180,257)	-19.4%
Judicial/Public Safety	\$ 1,589,994	\$ 1,572,582	\$ (17,412)	-1.1%
Public Works	\$ 343,494	\$ 442,241	\$ 98,747	28.7%
Intergovernmental	\$ 293,622	\$ 261,571	\$ (32,051)	-10.9%
Total Expenditures	\$ 3,154,049	\$ 3,023,076	\$ (130,973)	-4.2%

General Fund Revenues vs. Expenses





Making Ends Meet

Hogansville is a Full Service City

- Electric, Natural Gas, Water, Sewer, Sanitation, Cemetery
- These are called "Enterprise Funds" and are supposed to operate much like a business
- Potential Transfers: \$590,295 in FY2019 versus \$501,506 in FY2020

Enterprise Fund	FY 201	Э	FY 2020	0
Electric	\$	610,795	\$	300,000
Gas	\$	271,154	\$	348,144
Water	\$	(511,989)	\$	(100,000)
Sewer	\$	365,159	\$	76,449
Sanitation	\$	(148,704)	\$	(123,087)
Cemetery	\$	3,880	\$	-

January 1994: Series 1993 Bond (\$5,980,000)

- Refunding of existing bond, covering all Enterprise Funds
- Sprayfield/Land Application System
- City is paying interest only; MEAG is currently paying our principal
- Payments end in October 2023



October 2004: Gas System Revenue Bonds (\$1,845,000)

- Elimination of all steel distribution and service lines
- Payments end in October 2024



June 2006: GEFA Loan No. 1 (\$256,730)

- Improvements to Water and Waste Water systems
- Payments end in May 2021



April 2012: GEFA Loan No. 2 (\$348,475)

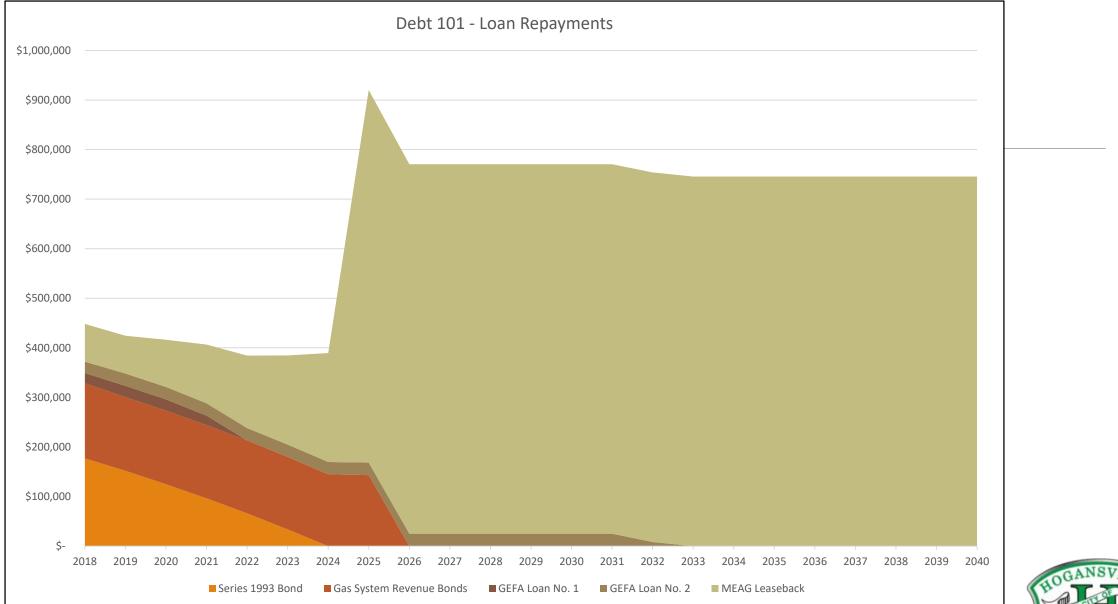
- Cost overruns from steel gas pipeline elimination project
- Payments end in April 2032



October 2012: MEAG Leaseback (\$5,980,000)

- Reimburse MEAG for making Hogansville's Principal payments on the Series 1993 Bonds
- MEAG has been paying the Principal for the Series 1993 Bond
- City began MEAG loan re-payment in October 2012
- Escalation begins in October 2024 when City begins paying escalated Principal & Interest
- Payments end in October 2040







New Debt: USDA Waste Water Treatment Plant Upgrade/Expansion (\$8,688,195)

- Less \$2,500,000 USDA Grant
- Less \$1,600,000 Meriwether County contribution for 25% ownership
- City Portion \$4,588,195



Budget Highlights

Proposed FY2020 Budget of \$11,865,363

- \$500,000 in matching CDBG funds for West End water infrastructure improvements
- \$172,432 for paving Pine Street
- \$707,420 toward Electric Utility expansion, upgrades and maintenance
- \$240,000 for mandated debt service toward Wastewater Treatment Plant expansion
- \$75,000 toward Wastewater trunk line infrastructure improvements
- \$50,000 for grass cutting at cemetery and Lake Jimmy Jackson
- \$25,000 for professional services for Service Delivery Strategy compliance review
- Two new employees for expanded Wastewater Treatment Plant



Next Steps



- Budget Review Work Sessions, Public Hearings
- Budget Adoption
- Millage Rate Public Hearings, Adoption

Questions?

David A. Milliron Hogansville City Manager David.Milliron@cityofhogansville.org

